# Effect of detergents on the germination and initial growth of habanero pepper (*Capsicum chinense* Jacq.) plants

Efecto de los detergentes en la germinación y crecimiento inicial de plantas de chile habanero (*Capsicum chinense* Jacq.)



YENISEI HERNÁNDEZ-BARANDA<sup>1</sup> ILEANA ECHEVARRÍA-MACHADO<sup>2</sup> PEDRO RODRÍGUEZ-HERNÁNDEZ<sup>3</sup> HÉCTOR ESTRADA-MEDINA<sup>1, 4</sup>

Hydroponic cultivation of habanero pepper at the beginning of its vegetative stage.

Photo: H. Estrada-Medina

#### ABSTRACT

Due to the risk of contamination caused by the use of detergents, there is a growing need to evaluate their effects on plant development. The effects of three household detergents with different phosphorus concentrations (D0P: 0, D1P: 7162 and D2P: 14256 mg kg<sup>-1</sup>) on the germination and growth of *Capsicum chinense* Jacq. were evaluated. To study the effects on germination, the seeds were exposed to 0, 50, 500, 1,000 and 2,000 mg L<sup>-1</sup> of the three detergents for 20 days. To evaluate the effects on growth, the experiment was performed in hydroponics and seedlings were exposed to 0, 500 and 2,000 mg L<sup>-1</sup> of D0P and D2P detergents. The detergents caused no changes in the germination percentage, but they did modify the speed of the germination process, which was dependent on the type and concentration of the detergent. D0P delayed the onset of germination at 2,000 mg L<sup>-1</sup> while D1P and D2P accelerated it at 1,000 and 2,000 mg L<sup>-1</sup>. The three detergents stimulated the weight and vigor of the seedlings at 500 mg L<sup>-1</sup> and inhibited them at 2,000 mg L<sup>-1</sup>, with greater inhibitory effects with D0P and D2P. The hydroponics experiment evidenced that the concentration of 500 mg L<sup>-1</sup> of D0P and D2P reduced root and leaf growth by about 50% from day 3 of exposure and caused damage to most of the leaf tissue, being toxic to the crop at this stage. The 500 mg L<sup>-1</sup> dose enhanced the vigor of the germinated seedlings; however, it proved to be toxic when applied to 10-day-old seedlings in hydroponic conditions.

Additional key words: horticultural; surfactants; phosphorus; vegetative stage; hydroponics.

<sup>1</sup> Universidad Autónoma de Yucatán, Campus de Ciencias Biológicas y Agropecuarias, Facultad de Medicina Veterinaria y Zootecnia, Merida (Mexico). ORCID Hernández-Baranda, Y.: https://orcid.org/0000-0002-8579-7623; ORCID Estrada-Medina, H.: https://orcid.org/0000-0002-1081-5655

<sup>2</sup> Centro de Investigación Científica de Yucatán, Unidad de Bioquímica y Biología Molecular de Plantas, Merida (Mexico). ORCID Echevarría-Machado, I.: https://orcid.org/0000-0001-5839-1962

<sup>3</sup> Corporación Colombiana de Investigación Agropecuaria - AGROSAVIA, Centro de Investigación Obonuco, San Juan de Pasto (Colombia). ORCID Rodríguez-Hernández, P.: https://orcid.org/0000-0001-7351-0595

<sup>4</sup> Corresponding author. hectorestradamedina@gmail.com





#### RESUMEN

Debido al riesgo que causa la contaminación derivada del uso de los detergentes existe una creciente preocupación por evaluar sus efectos sobre el desarrollo de las plantas. Se evaluaron los efectos de tres detergentes domésticos con diferentes concentraciones de fósforo (DOP: 0, D1P: 7162 y D2P: 14256 mg kg<sup>-1</sup>) sobre la germinación y el crecimiento de *Capsicum chinense* Jacq. Para estudiar los efectos sobre la germinación, las semillas se expusieron a 0, 50, 500, 1.000 y 2.000 mg L<sup>-1</sup> de los tres detergentes durante 20 días. Para evaluar los efectos sobre el crecimiento, se realizó el experimento en hidroponía y las plántulas se expusieron a 0, 500 y 2.000 mg L<sup>-1</sup> de los detergentes DOP y D2P. Los detergentes no provocaron cambios en el porcentaje de germinación, pero sí modificaron la velocidad del proceso, lo cual fue dependiente del tipo y la concentración del detergente. El DOP retardó el inicio de la germinación a 2.000 mg L<sup>-1</sup> mientras que D1P y D2P lo aceleraron a los 1.000 y 2.000 mg L<sup>-1</sup>. Los tres detergentes estimularon el peso y vigor de las plántulas a 500 mg L<sup>-1</sup> y los inhibieron a 2.000 mg L<sup>-1</sup>, siendo mayores los efectos inhibitorios con D0P y D2P. En el experimento de hidroponía, se observó que la concentración de 500 mg L<sup>-1</sup> de D0P y D2P redujo el crecimiento radical y foliar cerca de un 50% desde el día 3 de exposición y causaron daños en la mayor parte del tejido foliar; siendo tóxicas para el cultivo en esta etapa. La dosis de 500 mg L<sup>-1</sup> estimuló el vigor de las plántulas germinadas; sin embargo, resultó tóxica cuando se aplicó a plántulas de 10 días de germinadas en condiciones de hidroponía.

Palabras clave adicionales: hortícultura; surfactantes; fósforo; etapa vegetativa; hidroponía.

Received: 24-09-2023 Accepted: 19-10-2023 Published: 12-12-2023

#### INTRODUCTION

Household detergents are a mixture of 20 or more ingredients, among which stand out surfactants, adjuvants, bleaching agents, foaming agents, softeners and sometimes enzymes, anti-depositing agents, optical brighteners and perfumes. Surfactants are the main ingredients and among them sodium do-decylbenzene sulfonate stands out. Adjuvants are the second most important component of these formulations after sodium tripolyphosphate ( $Na_5P_3O_{10}$ ) but are recognized as a dangerous environmental pollutant causing eutrophication (Showell, 2016).

The increasing pollution derived from the use of synthetic detergents has been reflected in numerous bodies of water and soils in different regions of the world. Mexico has not been exempt from this and evidence of these problems is the Rio San Pedro in Aguascalientes, Chetumal Bay in Quintana Roo (Uc-Peraza and Delgado-Blas, 2015; Fernández-Ronquillo *et al.*, 2016). It has also been observed that the continuous discharge of greywater contaminated with detergents has affected the physical and chemical properties of the soil in the backyards of rural houses in Hunucmá, Yucatán (Estrada-Medina *et al.*, 2018).

The arrival of the COVID-19 pandemic had a negative impact on these issues, as it led to a sudden increase in the use of detergents in all households in a short period of time (Mohamed *et al.*, 2022). This phenomenon resulted in a higher generation of liquid soap waste worldwide (Rafieepoor *et al.*, 2021) and particularly in Mexico, according to El Economista magazine. During the first four months of 2020, the consumption of laundry soaps and detergents increased by 47 and 33%, respectively.

In several countries, the use of domestic greywater contaminated with detergents for agricultural irrigation has become widespread, potentially posing a significant risk to soil health and plant growth. Consequently, there has been a growing focus on assessing the impact of detergents on crop development (Lal, 2003; Ehilen *et al.*, 2017)

Some studies have shown that detergents applied in controlled and relatively low concentrations (1 and 2 mg  $L^{-1}$ ) can have positive effects on plants (Kroontje *et al.*, 1973; Mohammad and Moheman, 2012). However, at higher concentrations (10, 100 and 500 mg L<sup>-1</sup>), detergents decrease germination, growth, photosynthetic activity and chlorophyll content and increase accumulation of sodium (Na), potassium (K), calcium (Ca) and soluble proteins in crops such as tomato (*Solanum lycopersicum*) (Ehilen *et al.*, 2017), mung bean (*Vigna radiata*) (Lal, 2003), maize (*Zea mays*) (Uzma *et al.*, 2018), lettuce (*Lactuca sativa*) and okra (*Abelmoschus esculentus*) (Sawadogo *et al.*, 2014).

In the rural communities of Yucatán, there is no drainage system, and wastewater from laundry, dishwashing, and household cleaning has been discharged onto backyard soils for decades (Estrada-Medina *et al.*, 2018). Due to the increased prevalence of these practices in many regions of the world, along with the need to establish appropriate measures for greywater reuse in agriculture, it is essential to understand and study the effects of detergents on soils and plants.

The species *Capsicum chinense* Jacq., commonly known as habanero pepper, is one of the emblematic commercial crops of the Yucatán Peninsula, and in rural areas of the state, small-scale farmers grow habanero peppers for family consumption and sell them in small quantities locally (Flores-López and Sánchez-Osorio, 2020). Furthermore, due to its ease of cultivation under in vitro and greenhouse conditions, it has been used as a model for studying its response to various biotic and abiotic environmental stress conditions (Borges-Gómez *et al.*, 2014)

Information regarding soil-plant interaction and abiotic stress caused by detergent contamination is highly limited and of vital importance for designing proper wastewater management. This study represents a preliminary investigation in this field and aimed to assess the effects of three household detergents on the germination and initial growth of habanero pepper plants.

#### MATERIALS AND METHODS

#### Characteristics of used detergents

For this study, three detergents that differ in their P contents were selected that, according to surveys in 2016, were the most used in cleaning activities in the municipality of Hunucma (Yucatan) (Estrada-Medina *et al.*, 2018). Table 1 shows information on the composition of the three detergents supplied by the manufacturer.

In all three detergents, the contents of Na and Ca were determined by extraction in ammonium acetate and subsequent determination by flame photometry (4616-BWB, XP) (Sparks, 1996). Also, the P content was determined by extraction in sodium bicarbonate (NaHCO<sub>3</sub> 0.5 N) and determination by UV-Vis spectrophotometry (Thermo spectronic, genesis series 10) (Sparks, 1996). The analyses were carried out in the Soil, Plant and Water Analysis Laboratory of the Biological and Agricultural Sciences Campus of the Universidad Autónoma de Yucatán.

### Effects of detergents on seed germination and seedling vigor

The first experiment was conducted at the Soil, Plant and Water Analysis Laboratory of the Biological and Agricultural Sciences Campus of the Universidad Autónoma de Yucatán in December 2020. For the study, seeds of habanero pepper (*Capsicum chinense* Jacq.), Jaguar variety, from the company Seminis were used. Initially, these seeds were disinfected according to the protocol used by Bojórquez-Quintal *et al.* (2014). The disinfected seeds were placed in Petri dishes on filter paper moistened with 10 mL of the solutions corresponding to each treatment. The experiment consisted of 13 treatments that included a

# Table 1. Chemical composition reported by manufacturers for detergents DOP (phosphorus-free detergent), D1P (phosphorus detergent), and D2P (detergent with twice the phosphorus of D1P), which were used to evaluate their effects on the germination and growth of *Capsicum chinense* (Jacq.).

Det	Reported chemical composition	Manufacturer	
DOP	LAS, Na <sub>2</sub> CO <sub>3</sub> , Na <sub>2</sub> SiO <sub>3</sub> , C <sub>6</sub> H <sub>8</sub> O <sub>7</sub> , C13-C15	Procter & Gamble, Spain	
D1P	LAS, $Na_2CO_3$ , $Na_2SiO_3$ , $Na_2SO_4$ , $Na_5P_{301}O_4$	Fábrica de Jabón La Corona, Mexico	
D2P	LAS, $Na_2SiO_3$ , $Na_5P_3O_{10}$ , CMC, proteolytic enzyme and additives	Fábrica de Jabón La Corona, Mexico	

Det: detergent; LAS, linear alkylbenzene sulfonate;  $Na_2CO_3$ , sodium carbonate;  $Na_2SiO_3$ , sodium silicate;  $C_6H_8O_7$ , citric acid; C13-C15: dispersing polymer (Parenth C13-C15);  $Na_2SO_4$ , sodium sulfate;  $Na_5P_3O_{10}$ , sodium tripolyphosphate; CMC: antidepositing agent, Additives: bleaches and perfumes.

control (0 mg  $L^{-1}$ - deionized water) and four concentrations (50, 500, 1,000 and 2,000 mg  $L^{-1}$ ) of three detergents (D0P, D1P and D2P). Five petri dishes were used per treatment with 30 seeds each. A completely randomized experimental design was followed.

Petri dishes were kept in a growth chamber model CA550 (Novatech, Mexico) under dark conditions and at a temperature of  $25\pm2^{\circ}$ C (Bojórquez-Quintal *et al.*, 2014). After 10 d, 10 mL of the corresponding solution was added to each Petri dish with the aim of maintaining the necessary humidity for the germination process. The daily count of germinated seeds was carried out from day five, when the emergence of the radicles began, until day 20 after imbibition. Day 12 was considered the last day of germinated seed counting, as no new radicle emergences were observed in subsequent days.

After 20 d, total fresh weight (mg) was measured in 20 seedlings per petri dish using an analytical balance. In addition, the germination percentage (% germination) and the vigor index (VI) were calculated according to the formulas of Shumaila and Sami, (2019).

# Effects of detergents on seedling growth in hydroponic conditions

The second experiment was conducted at the Biochemistry Unit of the Yucatan Scientific Research Center in December 2021. In this experiment, the detergents DOP and D2P were chosen because they exhibited the most prominent inhibitory effects in the previous experiment. Likewise, concentrations of 500 and 2,000 mg L<sup>-1</sup> were selected as they demonstrated contrasting effects.

The habanero pepper seeds of the Jaguar variety were disinfected as described above, placed in petri dishes and after protrusion of the radicle (4 to 5 d), and then transferred to plastic containers (450 mL) containing vermiculite with 90 mL of Hoagland's nutrient solution added (Hoagland and Arnon, 1950). The containers were placed in laboratory conditions, under a photoperiod of 16 h light and 8 h darkness, at  $25\pm2^{\circ}$ C and light intensity of approximately 120  $\mu$ mol m<sup>-2</sup> s<sup>-1</sup>.

After 5 d of growth, when the cotyledons emerged, the vermiculite was carefully removed and the seedlings were placed in hydroponic conditions, with Hoagland solution. After another 5 d in hydroponics, the nutrient solution was prepared again and the detergent treatments were applied. There were five treatments: a control (0 mg  $L^{-1}$ ) and two concentrations (500 and 2,000 mg  $L^{-1}$ ) of two detergents (D0P and D2P). Three hydroponics containers were used per treatment with 12 seedlings each. A completely randomized experimental design was followed.

Root growth was recorded by capturing images on days zero (day of application of treatments), three and seven. Images with a resolution of 300 dpi were captured using an Epson Perfection 3490 Photo scanner. The number of lateral roots, the total length of the root system, and the leaf and root area were determined through Regent Instruments' Rootedge software. In addition, the foliar and root fresh weight was determined by means of an analytical balance and the foliar fresh weight/root fresh weight and foliar fresh weight/leaf area ratios were calculated. Evaluations were conducted on 6 plants per treatment.

A bivariate analysis (two-way ANOVA) was used to process data from both experiments. In this analysis, detergent types were considered as factor 1 and concentrations as factor 2. To analyze the differences between the treatments, Duncan's Multiple Range Comparison test was applied with a significance level of  $P \le 0.05$ . All statistical analyses were performed using SPSS Statistics software, v. 22 for Windows.

#### **RESULTS AND DISCUSSION**

#### Characteristics of used detergents

Table 2 shows the contents of P, Na, and Ca in each detergent. The difference between the three detergents was observed in the P contents, as D0P does not contain P, and D2P contains twice as much P as D1P; for this reason, they were identified with the mentioned names. It can also be noted that no differences were found in the Na and Ca contents. It is likely that this difference in P contents, along with the differences in composition, may lead to different effects on plant germination and growth.

# Effects of detergents on seed germination and seedling vigor

Germination percentages close to 90% were recorded in all treatments (Tab. 3), which is within the expected range for the Jaguar variety as reported by the seed

P, Na and Ca content in detergents DOP, D1P and D2P (mg kg <sup>-1</sup> ).					
	P (mg kg <sup>-1</sup> )	Na (mg kg⁻¹)	Ca (mg kg <sup>-1</sup> )		
DOP	0 c	32,140 a	17,949 a		
D1P	7,162 b	32,176 a	18,287 a		
D2P	14,256 a	30,813 a	17,584 a		
SE	636	855	919		

Table 2. P, Na and Ca content in detergents DOP, D1P and D2P (mg kg <sup>-1</sup> )
---

SE: standard error of the mean; DOP: detergent 1 without phosphorus, D1P: detergent 2 with phosphorus; D2P: detergent 3 with twice the phosphorus than D1P. Capital letters compare different detergents, according to Duncan ( $P \le 0.05$ ) (n = 3). Means with equal letters show no significant differences.

#### Table 3. Germination percentage of habanero pepper seeds (Capsicum chinense Jacq.) var. Jaguar, exposed to different concentrations of detergents DOP, D1P and D2P during 20 days of treatment.

Detergent concentration (mg L <sup>-1</sup> )	% germination D0P	% germination D1P	% germination D2P
0	94	94	94
50	97	96	97
500	92	93	92
1,000	98	93	95
2,000	94	94	93
SE	2	2	2

SE: standard error of the mean; DOP: detergent 1 without phosphorus, D1P: detergent 2 with phosphorus; D2P: detergent 3 with twice the phosphorus than D1P. The type of detergent, concentrations and interaction detergent x concentration were not significant (P > 0.05) (n = 5).

producer. Increase in detergent concentrations did not affect the percentage of final germination (Tab. 3). However, in other crops such as tomato, sunflower (Helianthus annuus), quintonil, lentils and different varieties of beans, reductions in germination percentage have been reported due to exposure to household detergents at concentrations similar to those used in this study (Lal, 2003; Heidari, 2013; Ehilen et al., 2017; Ikhajiagbe et al., 2020; Cai and Ostroumov, 2022). The absence of germination has been observed in mung bean and quintonil at concentrations of 1,500 and 2,500 mg L<sup>-1</sup>, respectively (Lal, 2003; Ehilen et al., 2017).

It was observed that detergents had an impact on the germination rate, which was dependent on both the type and concentration of detergent (Fig. 1). In the case of the D0P detergent at a concentration of 2,000 mg L<sup>-1</sup>, a delay was observed in the start of the germination process, with a lower percentage of germination recorded on days five, six and seven compared to the control. However, by day eight, germination was accelerated and values similar to the control were reached, which were maintained until the end of the evaluation (Fig. 1A).

During the germination process, seeds not exposed to detergent treatments as well as those exposed to D0P detergent (Fig. 1A) in concentrations of 1,000 and 2,000 mg L<sup>-1</sup> reached their maximum germination percentage 12 d after sowing. However, seeds exposed to D1P and D2P at concentrations of 1,000 and 2,000 mg L<sup>-1</sup> reached their maximum percentage on day six (Fig. 1B and 1C), indicating earlier germination in these treatments. In addition, seeds exposed to 50 mg L<sup>-1</sup> treatment of the D2P detergent showed a higher percentage of germination compared to the control on days eight and nine (Fig. 1C). These results show that the presence of P accelerates the speed of germination.

One of the most important aspects of germinative metabolism at the beginning of imbibition is the production of ATP. For this, it is necessary to trigger hydrolysis reactions in the phosphorylated reserves of the embryo. With the plant growing, most phosphate ions are transported from the aleurone cells, where the hydrolysis of the phytin and phytate reserves occurs, to the organs of active growth (Azcón-Bieto and Talón, 2013). It is likely that phosphate detergents accelerate the germination process because phosphate

ions can quickly reach the embryo through imbibition water and initiate metabolic processes without prior hydrolysis reactions.

The lower germination percentage in the 2,000 mg L<sup>-1</sup> treatment with D0P at 5 d after sowing suggests that surfactants or other components of this phosphorus-free detergent may delay the onset of germination. On the other hand, this inhibitory effect may not have been evident in the D1P and D2P treatments due to the compensatory effect induced by the presence of phosphorus, which could mask the toxicity of the surfactants during these early exposure days.

Regarding the fresh weight and vigor index of germinated seedlings it was observed that detergents D0P and D2P caused a biphasic effect; stimulatory in the concentration of 500 mg L<sup>-1</sup> and inhibitory in the concentration of 2,000 mg L<sup>-1</sup>. The same tendency was found for D1P, but without statistical differences from the control (Fig. 2).

The magnitude of effects on fresh weight and response at some concentrations were not equal for each detergent. Unlike D1P and D2P, stimulatory effects of D0P were observed from 50 mg L<sup>-1</sup>. In addition, at 2,000 mg L<sup>-1</sup> the three detergents showed statistical differences: D0P reduced weight more than D2P, which in turn reduced weight more than D1P (Fig. 2A).

Most studies conducted on other crops of similar age have found no stimulating effects of detergents on growth (Lal, 2003; Heidari, 2012, 2013; Issayeva *et al.*, 2015, Uzma *et al.*, 2018). In contrast, the growthstimulating concentrations in the present study led to reductions in other crops, such as lettuce and mung beans (Lal, 2003; Sawadogo *et al.*, 2014) and showed no significant effects in other less sensitive ones, such as maize, sunflower and black beans (Heidari, 2012, 2013; Issayeva *et al.*, 2015; Uzma *et al.*, 2018).

According to the available literature, only Kroontje et al. (1973) found that exposure to a household detergent at concentrations close to 800 mg L<sup>-1</sup> caused increases in the growth of corn seedlings after 20 d of germination. Also, other studies in higher phenological stages show that low concentrations of detergents can have stimulating effects on growth and yield, both in the case of irrigation with wastewater (Rodda-Rodda et al., 2011) and in exposure to solutions of household detergents (Kroontje et al., 1973) and surfactants (Mohammad and Moheman, 2012).

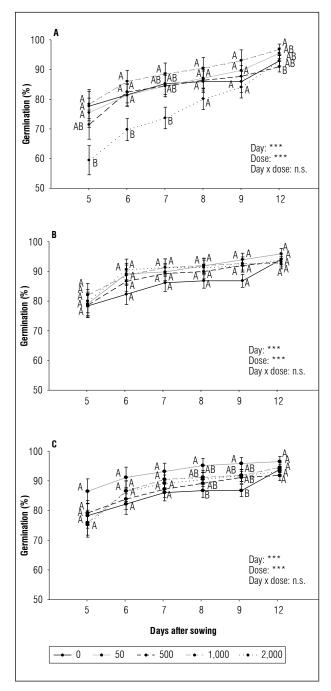


Figure 1. Germination dynamics for habanero pepper (*Capsicum chinense* Jacq.) var. Jaguar exposed to different concentrations (0; 50; 500; 1,000 and 2,000 mg L<sup>-1</sup>) of detergents DOP (A), D1P (B) and D2P (C). The data are shown as mean value + standard error of the mean (n=5). Boxes: two-factor ANOVA (n.s.: not significant P > 0.05; \*\*\*: P < 0.001). The letters compare different concentrations on the same day, according to Duncan ( $P \le 0.05$ ).

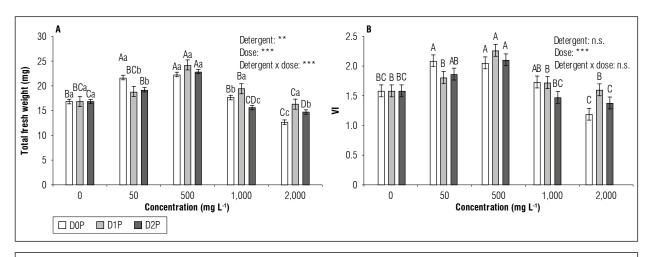


Figure 2. Total fresh weight (A) and seedling vigor index-VI (B) of habanero pepper (*Capsicum chinense* Jacq.) var. Jaguar after 20 days exposureto different concentrations (0; 50; 500; 1,000 and 2,000 mg L<sup>-1</sup>) of DOP, D1P and D2P detergents. The data are shown as mean value + standard error of the mean (n=100 for A and n=5 for B). Inset: two-factor ANOVA (n.s.: not significant P > 0.05; \*\*: P < 0.01; \*\*\*: P < 0.001). Uppercase letters compare different concentrations in the same detergent and lowercase letters compare different detergents in the same concentration, according to Duncan ( $P \le 0.05$ ).

The authors of these studies associated increases in growth with increased availability of nutrients such as P (Kroontje *et al.*, 1973; Rodda-Rodda *et al.*, 2011). However, in the present study, P-free detergent also stimulated growth, suggesting that there are other non-studied detergent components contributing to these effect.

The stimulating effect of detergents could be associated with the presence of surfactants, as these molecules can serve as a carbon source and reduce the surface tension of membranes, which facilitates nutrient absorption (Mohammad and Moheman, 2012). Additionally, surfactants can interact with membrane lipids and proteins, increasing their extensibility and promoting cell elongation. Furthermore, the presence of calcium ions provided by the three detergents may enhance the activity of gibberellins (GAs), which can induce the synthesis and secretion of  $\alpha$ -amylase to initiate the degradation of substances mobilized in the reserve organs and transport them to the growth zones of the radicle (Azcón-Bieto and Talón, 2013).

The toxic effect observed at high concentrations of 1,000 and 2,000 mg L<sup>-1</sup> may be the result of the salt content, and the toxicity of the surfactant, or a combination of both effects. The previous studies show that surfactants facilitate the absorption of salts into the leaf tissues, which triggers a synergistic action of

dual toxic effects caused by salts and surfactants (To-scano *et al.*, 2022).

No differences in Na contents were found between the three detergents (Tab. 2). Therefore, it considers that this element is not related to the difference in effects between detergents at the highest concentrations. It is possible that the greater inhibitory effect caused by D0P at 2,000 mg L<sup>-1</sup> is due to the delay observed in the start of germination, which limited the growth time of seedlings. In addition, the stimulating effects at low concentration (500 mg L<sup>-1</sup>) of D1P may be due to the presence of sulfur in the form of  $Na_2SO_4$ The sulfur composes amino acids, such as cysteine and methionine, as well as various coenzymes such as thiamine, biotin and coenzyme A, which is a key compound in the activation of organic acids (Azcón-Bieto and Talón, 2013). Therefore, it can promote he processes of synthesis and degradation of fatty acids and in cellular respiration.

In addition to the reduction in fresh weight, it was also observed that seedlings germinated under the elevated conditions of 1,000 and 2,000 mg  $L^{-1}$  showed dark coloration, which was more significant at the highest concentration. These changes are considered to be the result of oxidative processes, since the surfactants interact with various proteins and lipids of the cell membrane, which alters the normal structure of the lipid bilayer and affects the physiological and biochemical processes of the cells. The outcome of this interaction depends on concentration. The high concentrations of surfactants solubilize membranes and cause cell lysis, while the low concentrations can induce a negatively charged surface (Parsi, 2014).

# Effects of detergents on seedling growth under hydroponic conditions

In the second experiment, it was observed that at day 3 of treatment, day 13 after germination, both detergents caused inhibitory effects on growth, which were manifested by the following factors, such as the leaf and root area, fresh weight, the total length of root, and the number of lateral roots (Tab. 4). Considerable reductions from the first concentration were observed, in which most indicators ranged by 50%, and with no major effects in the second concentration.

Other studies in different species, such as quintonil, tomato (Ehilen *et al.*, 2017), mung bean (Lal, 2003), corn (Heidari, 2012) and sunflower (Heidari, 2013),

also found that exposure to certain concentrations of detergent inhibit seedling growth. The difference with these investigations is that the experiments were carried out in soil and, therefore, due to its buffering power, the roots are less exposed to the different toxic elements than if they are developed in hydroponics. This may be one of the reasons why the effects on growth are less pronounced and are observed at higher concentrations (2,000 mg L<sup>-1</sup>) (Lal, 2003; Heidari, 2012, 2013; Ehilen et al., 2017) than in the present study. However, in another study in hydroponics in aquatic plants (Azolla filiculoides and Lemna minor) exposed to the anionic surfactant sodium dodecyl sulfate (50 and 100 mg L<sup>-1</sup>), reductions in growth were also observed that were less pronounced than those of the present study (Forni et al., 2008).

At day seven of exposure to detergents and day 17 after germination, the negative effects in most indicators with respect to the control were higher than those at day three of exposure and ranged around 70% for both detergent concentrations (Tab. 4). Only in the fresh weight of the air organs did the concentration of 2,000 mg L<sup>-1</sup> significantly increased the

Table 4.	Leaf area and root area, leaf fresh weight and root fresh weight, root length and number of lateral roots of habanero	
	pepper (Capsicum chinense Jacq.) seedlings var. Jaguars exposed three and seven days to different concentrations	
	of DOP and D2P detergents.	

Treatment	Leaf area (cm²)	Fresh foliar weight (mg)	Root area (cm²)	Root fresh weight (mg)	Root system length (cm)	Number of lateral roots
Day three of exposure						
0	2.9 A	79.9 A	2.3 A	22.9 A	25.8 A	9.8 A
D0P 500	1.3 B	45.2 B	1.2 B	9.5 C	11.4 B	3.2 B
D0P 2000	1.4 B	44.2 B	1.5 B	13.9 B	13.1 B	4.5 B
SE	0.1	4	0.1	1	1	0.7
D2P 500	1.3 B	48.5 B	1.5 B	11.5 B	14 B	6.0 B
D2P 2000	1.4 B	44.0 B	1.3 B	12 B	12.7 B	5.3 B
SE	0.2	4	0.1	2	1	0.7
	Day seven of exposure					
0	7 A	154 A	6 A	61 A	64 A	24 A
D0P 500	1 B	43 B	1 B	9 B	8 B	4 B
D0P 2000	1 B	16 C	1 B	9 B	12 B	3 B
SE	0.2	7	0.3	4	3	0.7
D2P 500	2 B	51 B	1 B	14 B	11 B	3 B
D2P 2000	1 B	17 C	1 B	9 B	10 B	5 B
SE	0.3	7	0.3	4	3	0.8

SE: standard error of the mean. The type of detergent and the interaction between detergent x concentration were not significant (P>0.05) (n=6). Capital letters compare different concentrations in the same detergent, according to Duncan (P<0.05). Means with equal letters show no significant differences.

inhibitory effect with respect to the concentration of 500 mg  $L^{-1}$ .

At day seven of exposure to detergents, the ratio between leaf and root fresh weight increased at 500 mg  $L^{-1}$  of two detergents (D0P and D2P) and remained near to the control at 2,000 mg  $L^{-1}$  (Fig. 3B). This phenomenon was again observed after three days of treatment in the D0P detergent (Fig. 3A). This indicates that the root was reduced more than the aerial part in the first concentration, while the reduction of both organs was similar to each other in the second concentration.

The above results correspond to those obtained for the ratio between fresh weight and leaf area (Fig. 3C and D), since an increase in this indicator was also observed in the first concentration, which indicates that the leaf became thicker (greater specific weight of the leaf) under these conditions. This behavior has previously been documented in 20-d-old maize plants when exposed to a concentration of 20,000 mg  $L^{-1}$  of a P-free household detergent (Heidari, 2012). This thickening of the leaf may be a consequence of a decrease in cell size and an increase in the concentration of intracellular solutes due to water stress (Heidari, 2012).

In addition to the effects on growth, visual damage was also manifested in the development and coloration of leaves and roots. From the third day of treatment, seedlings exposed to all detergent treatments did not develop true leaves and showed darkening at the root apex. Similarly, seedlings exposed to 2,000 mg $L^{-1}$  showed dark coloration in the veins and petiole of the cotyledons (data not shown).

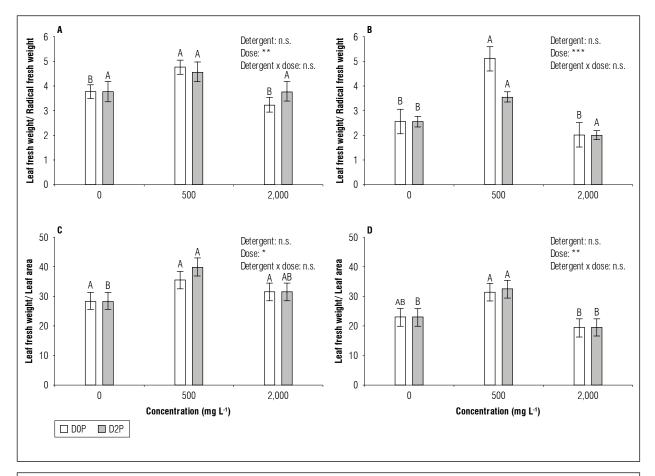


Figure 3. Ratio foliar fresh weight/root fresh weight of habanero pepper seedlings (*Capsicum chinense* Jacq.) var. Jaguar exposed three (A) and seven (B) days to different concentrations of DOP and D2P detergents. Foliar fresh weight/leaf area ratio after three (C) and seven (D) days of exposure. The data are shown as mean + standard error of the mean (n=6). Inset: two-factor ANOVA (n.s.: not significant P > 0.05; \*\*: P < 0.01; \*\*\*: P < 0.001). The letters compare the different concentrations of the same detergent, according to Duncan (P < 0.05).

On day 7 of treatment, differences were also observed between the appearances of seedlings of both concentrations; seedlings exposed to 2,000 mg L<sup>-1</sup> showed greater darkening in the veins and petiole of the leaves than those exposed to 500 mg L<sup>-1</sup> (Fig. 4). These symptoms do not correspond to the burns and necrosis on the edges of the leaves that are commonly observed when there is salt stress (Azcón-Bieto and Talón, 2013). Therefore, this darkening may be the product of possible cell death caused by the direct effect of surfactants transported through vascular tissues.

10



Figure 4. Seedlings of habanero pepper (*Capsicum chinense* Jacq.) var. Jaguar with 17 days of sprouts and 7 days of exposure to detergents. A: Control; B: Treatment with 500 mg L<sup>-1</sup> of D0P; C: Treatment with 2,000 mg L<sup>-1</sup> of D0P.

The 500 mg L<sup>-1</sup> concentration of D0P and D2P detergents stimulated the vigor of germinated seedlings in experiment 1; however, it proved toxic when applied to 10-day-old seedlings under hydroponic conditions in experiment 2. This may be because older seedlings have more developed roots and have a greater need for nutrients; therefore, they absorb more of the toxic elements present in the medium.

This study does not only contribute basic knowledge to science, but supplement evidence of the negative impact on cropstriggered by detergents. It constitutes a preliminary study in the early stages of the life of the habanero pepper and identifies concentrations that begin to be harmful to plants, as well as the differences between the types of detergents evaluated.

The results showed that the dose of 500 mg L<sup>-1</sup> is beneficial in germination and toxic at the beginning of the vegetative stage and that the dose of 2,000 mg L<sup>-1</sup> is toxic at both times. Therefore, it is not advisable to use wastewater with detergent concentrations close to 500 mg L<sup>-1</sup> for the irrigation of habanero peppers in the initial stage of growth. It was also observed that the presence or absence of phosphorus in the formulations of detergents did not have a significant impact. However, the presence of Na<sub>2</sub>SO<sub>4</sub> in D1P detergent appeared to reduce the toxic effect compared to the other detergents.

#### CONCLUSIONS

The detergents did not affect the final percentage of germinated seeds, but they did modify the germination rate. The concentration of 2,000 mg L<sup>-1</sup> of D0P delayed the onset of germination, while the concentration of 50 mg L<sup>-1</sup> of D2P increased the number of germinated seeds on days eight and nine. All three detergents (D0P, D1P, and D2P) had a biphasic effect on the total fresh weight and vigor index of the seedlings: stimulatory at 500 mg L-1 and inhibitory at 2,000 mg L<sup>-1</sup>. The difference between them was that only D0P showed stimulatory effects at the 50 mg L<sup>-1</sup> dose, and at 2,000 mg L<sup>-1</sup>, D0P reduced the weight to a greater extent than D2P, and in turn, D2P reduced it more than D1P. Both types of detergents (D0P and D2P), whether with or without P, are considered toxic when present in hydroponics at concentrations of 500 mg L<sup>-1</sup>, as they reduce root and leaf growth by approximately 50% and cause damage that affects most of the leaf tissue, within just three days of exposure.



#### ACKNOWLEDGMENTS

To the National Council for Science and Technology (CONACYT) for granting the scholarship to Yenisei Hernández for her postgraduate studies (1045130). To Professors Fabiola, Fatima, Federico, and Jafet from the Scientific Research Center of Yucatan and to Mariana and Oswaldo from the laboratory of soils, plants, and water analysis of the Campus of Biological and Agricultural Sciences- Autonomous University of Yucatán, for their help to the execution of the experiments.

**Conflict of interests:** The manuscript was prepared and reviewed with the participation of the authors, who declare that there exists no conflict of interest that puts at risk the validity of the presented results.

#### **BIBLIOGRAPHIC REFERENCES**

- Azcón-Bieto, J. and M. Talón. 2013. Desarrollo y germinación de las semillas. pp. 537-558. In: Fundamentos de fisiología vegetal. 2<sup>nd</sup> ed. McGraw-Hill, Madrid.
- Bojórquez-Quintal, E., A. Velarde-Buendía, A. Ku-González, M. Carillo-Pech, D. Ortega-Camacho, I. Echevarría-Machado, I. Pottosin, and M. Martínez-Estévez. 2014. Mechanisms of salt tolerance in habanero pepper plants (*Capsicum chinense* Jacq.): proline accumulation, ions dynamics y sodium root-shoot partition y compartmentation. Front. Plant Sci. 5, 605. Doi: https://doi.org/10.3389/fpls.2014.00605
- Borges-Gómez, L., C. Moo-Kauil, J. Ruíz-Novelo, M. Osalde-Balam, C. González-Valencia, C. Yam-Chimal, and F. Can-Puc. 2014. Suelos destinados a la producción de chile habanero en Yucatán: características físicas y químicas predominantes. Agrociencia 48(4), 347-359.
- Cai, X. and S.A. Ostroumov. 2022. Phytotoxicity of "Tide" detergent powder using *Lens culinaris* seeds as a bioassay. Acta Scient. Microbiol. 5(2), 21-26. Doi: https:// doi.org/10.31080/ASMI.2022.05.0998
- Ehilen, O.E., B.O. Obadoni, F.N. Imade, D. Eseigbe, and J.K. Mensah. 2017. The effect of detergents on the germination and growth of *Amaranthus hybridus* L. and *Solanum lycopersicon* L. Niger. Ann. Nat. Sci. 16(1), 100-108.
- Estrada-Medina, H., P. Montañez-Escalante, L.E. Trejo-Salazar, R. Barrientos-Medina, M. López-Díaz, and O. Alvárez-Rivera. 2018. Effects of greywater discharges on shallow soil properties. Int. J. Agric. Environ. Res. 4(1), 44-57.
- Fernández-Ronquillo, M., T. Fernández-Solís, and G. Solís-Beltrán. 2016. Percepción de la población sobre los niveles de contaminación ambiental del Río Milagro y grado de conocimiento preventivo social sobre

el efecto de su carga contaminante. Cienc. UNEMI 9(21), 125-134. Doi: https://doi.org/10.29076/ issn.2528-7737vol9iss21.2016pp125-134p

- Flores-López, M. and E. Sánchez-Osorio. 2020. Entorno productivo del chile habanero en la Península de Yucatán, México. In: Metabolómica y cultivo del chile habanero (*Capsicum chinense* Jacq) de la Península de Yucatán. CIATEJ, Merida, Mexico.
- Forni, C., F. Giordani, M. Pintore, and L. Campanella. 2008. Effects of sodium dodecyl sulphate on the aquatic macrophytes *Azolla* and *Lemna*. Plant Biosyst. 142(3), 665-668. Doi: https://doi. org/10.1080/11263500802411460
- Heidari, H. 2012. Effect of irrigation by contaminated water with cloth detergent on plant growth y seed germination traits of maize (*Zea mays*). Life Sci. J. 9(4), 1587-1590.
- Heidari, H. 2013. Effect of irrigation with contaminated water by cloth detergent on seed germination traits and early growth of sunflower (*Helianthus annuus* L.). Not. Sci. Biol. 5(1), 86-89. Doi: https://doi. org/10.15835/nsb.5.1.9003
- Hoagland, D.R. and D.I. Arnon. 1950. The water-culture method for growing plants without soil. Circular 347. California Agricultural Experiment Station, University of California, Berkeley, CA.
- Ikhajiagbe, B., E.O. Ohanmu, P.O. Ekhator, and P.A. Victor. 2020. The effect of laundry grey water irrigation on the growth response of selected local bean species in Nigeria. Agric. Sci. Technol. 12(1), 64-70. Doi: https:// doi.org/10.15547/ast.2020.01.012
- Issayeva, A.U., E.Z. Syrlybayeva, A.I. Zhymadullayeva, and A. Balgabekova. 2015. The effect of detergents on the anatomical changes in the roots of beans. J. Educ. Policy Entrep. Res. 2(2), 18-22.
- Kroontje, W., J.N. Judy, and H.C.H. Habne. 1973. Effect of detergent-laden water on the growth of corn. Bulletin 62. Virginia Water Resources Research Center, Blacksburg, VA.
- Lal, N. 2003. Effect of synthetic detergent on germination parameters, seedling growth and photosynthetic pigments in mungbean (*Vigna radiata*) seedlings. Pollut. Res. 22(3), 335-337.
- Mohamed, B.A., I.M. Rizwanul Fattah, B. Yousaf, and S. Periyasamy. 2022. Efects of the COVID-19 pandemic on the environment, waste management, and energy sectors: a deeper look into the long-term impacts. Environ. Sci. Poll. Res. 29, 46438-46457. Doi: https://doi. org/10.1007/s11356-022-20259-1
- Mohammad, A.S. and A. Moheman. 2012. Effect of anionic and non-ionic surfactants in soil plant system under pot culture. pp. 261-264. In: Khemani, L.D., M. Srivastava, and S. Srivastava (eds.). Chemistry of phytopotentials: health, energy and environmental



perspectives. 2<sup>nd</sup> ed. Springer, Berlin. Doi: https://doi. org/10.1007/978-3-642-23394-4\_55

- Parsi, K. 2014. Interaction of detergent sclerosants with cell membranes. Phlebology 30(5). Doi: https://doi. org/10.1177/0268355514534648
- Rafieepoor Chirani, M., E. Kowsari, T. Teymourian, and S. Ramakrishna. 2021. Environmental impact of increased soap consumption during COVID-19 pandemic: biodegradable soap production and sustainable packaging. Sci. Total Environ. 796, 149013. Doi: https://doi. org/10.1016/j.scitotenv.2021.149013
- Rodda-Rodda, N., L. Salukazana, S.A.F. Jackson, and M.T. Smith. 2011. Use of domestic greywater for small-scale irrigation of food crops: effects on plants y soil. Phys. Chem. Earth Parts A/B/C 36(14-15), 1051-1062. Doi: https://doi.org/10.1016/j.pce.2011.08.002
- Sawadogo, B., M. Sou, N. Hijikata, D. Sangare, A.H. Maiga, and N. Funamizu. 2014. Effect of detergents from greywater on irrigated plants: case of okra (*Abelmoschus esculentus*) y lettuce (*Lactuca sativa*). J. Arid Land Stud. 24(1), 117-120.
- Showell, M. 2016. Handbook of detergents, Part D: Formulation. CRC Press, Boca Raton, FL. Doi: https://doi. org/10.1201/9781420028713

- Shumaila, and S. Ullah. 2019. A quantitative assessment of germination parameters: the case of *Capsicum annuum* L. Int. J. Bot. Stud. 4(5), 61-68.
- Sparks, D.L., A.L. Page, P.A. Helmke, R.H. Loeppert, P.N. Soltanpour, M.A. Tabatabai, C.T. Johnston, and M.E. Sumner. 1996. Methods of soil analysis, Part 3: Chemical methods. Soil Science Society of America, Madison, WI. Doi: https://doi.org/10.2136/sssabookser5.3
- Toscano, S., G. La Fornara, and D. Romano. 2022. Salt spray and surfactants induced morphological, physiological, and biochemical responses in *Callistemon citrinus* (Curtis) plants. Horticulturae 8(3), 261. Doi: https://doi. org/10.3390/horticulturae8030261
- Uzma, S., S. Khan, W. Murad, N. Taimur, and A. Azizullah. 2018. Phytotoxic effects of two commonly used laundry detergents on germination, growth, and biochemical characteristics of maize (*Zea mays L.*) seedlings. Environ. Monit. Assess. 190(11), 651. Doi: https://doi. org/10.1007/s10661-018-7031-6
- Uc-Peraza, R.G. and V.H. Delgado-Blas. 2015. Acute toxicity and risk assessment of three comercial detergents using the polychaete *Capitella* sp. C from Chetumal Bay, Quintana Roo, Mexico. Int. Aquat. Res. 7(7), 251-261. Doi: https://doi.org/10.1007/s40071-015-0112-z